

A Joint Bioinspired Architecture for Fast Optic Flow and Two-dimensional **Disparity Estimation**

Manuela Chessa, Silvio P. Sabatini, Fabio Solari

manuela.chessa@unige.it silvio.sabatini@unige.it fabio.solari@unige.it

Motivation and major contribution of the work

The major contributions of this work are:

- (1) the development of a distributed neuromorphic architecture for the estimation of motion and 2D (horizontal and vertical) disparity fields in a sequence of binocular stereo pairs, by mimicking the sharing of computational resources evidenced in cortical areas:
- (2) the handling of both horizontal and vertical disparities;

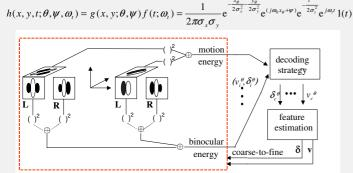
(3) the application of such bioinspired approach in real-world situations;

- (4) a good compromise between reliability of the estimates and execution time;
- (5) performances comparable to the state-of-the-art algorithms (also not bioinspired).

POPULATION CODING STRATEGY: NxKxM CELLS

- N oriented channels
- K disparity tuned cells for each orientation δ_i^{θ}
- M velocity tuned cells for each orientation v_i^{θ}

SINGLE CELL RECEPTIVE FIELD (3D spatio-temporal Gabor filter)

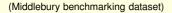



Disparity and optic flow estimation (real-world situation) The images are acquired by moving stereo cameras, thus both ego-motion and independent motion of other objects in

POPULATION DECODING STRATEGY

(center of gravity)

Optic flow estimation






ground truth

the scene are present.

 $v_c^{\theta}(\mathbf{x}_0,t) =$

Disparity estimation

(Middlebury benchmarking dataset)








estimate







The proposed population approaches for the computation of horizontal and vertical disparities and optic flow share a joint algorithmic structure:

- (1) the distributed coding of the features across different orientation channels through a filtering stage (that resembles the filtering process of area V1);
- (2) the **decoding** stage for each channel;
- (3) the estimation of the features through channel interactions: the aperture problem is tackled by combining the estimates of velocity and disparity for each spatial orientation;
- (4) the coarse-to-fine refinement: the features, obtained at a coarser level of the pyramid, are expanded and used to warp the sequence of the spatially convolved images, then the residual optic flow and disparity are computed.

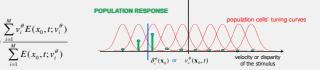
MOTION ENERGY [Adelson&Bergen, 1985] $Q(\mathbf{x}_0, t; v^{\theta}) = \int \int h (\mathbf{x}_0 - \mathbf{x}, t - \tau; \theta, v) I (\mathbf{x}, \tau) d\mathbf{x} d\tau$ $E(\mathbf{x}_0,t;v^{\theta}) = \left| Q(\mathbf{x}_0,t;v^{\theta}) \right|^2 = \left| \int Q(\mathbf{x}_0,\tau;v^{\theta}) e^{-j\omega_t \tau} d\tau \right|^2$ where $\omega_t = \omega_0 v^{\theta}$

BINOCULAR ENERGY [Ohzawa et al., 1990]

$$Q(\mathbf{x}_{0};\delta^{\theta}) = \int_{-\infty}^{\infty} g^{L}(\mathbf{x}_{0} - \mathbf{x};\theta,\psi^{L})I^{L}(\mathbf{x})d\mathbf{x} + \int_{-\infty}^{\infty} g^{R}(\mathbf{x}_{0} - \mathbf{x};\theta,\psi^{R})I^{R}(\mathbf{x})d\mathbf{x}$$

where $\Delta \psi = \psi^{L} - \psi^{R} = \delta^{\theta}\omega_{0}$


$$E(\mathbf{x}_{0};\boldsymbol{\delta}^{\theta}) = \left| Q(\mathbf{x}_{0};\boldsymbol{\delta}^{\theta}) \right|^{2} = \left| Q^{L}(\mathbf{x}_{0};\boldsymbol{\delta}^{\theta}) + e^{-\Delta \Psi} Q^{R}(\mathbf{x}_{0};\boldsymbol{\delta}^{\theta}) \right|^{2}$$



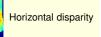
 $E(\mathbf{x}_{\alpha}; \delta^{\theta})$ or $E(\mathbf{x}_{\alpha}, t; v^{\theta})$

Disparity estimation

(Active vision system with vergent axes)



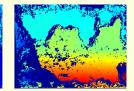
ground truth



Vertical disparity

estimate





This work has been partially supported by the EU Project FP7-ICT-217077 "EYESHOTS" and by EU Project FP7-ICT-215866 "SEARISE"

